GIESM

Global Journal of Environmental Science and Management (GJESM)



Homepage: https://www.gjesm.net/

# **ORIGINAL RESEARCH PAPER**

# Life cycle assessment of coconut plantation, copra, and charcoal production

# T. Puspaningrum<sup>1</sup>, N.S. Indrasti<sup>2</sup>, C. Indrawanto<sup>3</sup>, M. Yani<sup>2,\*</sup>

<sup>1</sup> Agroindustrial Engineering Study Program of Graduate School, IPB University, Bogor, West Java, Indonesia

<sup>2</sup> Department of Agroindustrial Technology, Faculty of Agricultural Engineering and Technology, IPB University, Bogor, West Java, Indonesia

<sup>3</sup> Research Center for Cooperatives, Corporations and People's Economy, National Research and Innovation Agency, Indonesia

	ABSTRACT	
Article History: Received 23 November 2022 Revised 28 December 2022 Accepted 06 February 2023	BACKGROUND AND OBJECTIVES: Coconuts and their deriva commodities of Indonesia contributing to local consumption evaluating the inputs, outputs, and potential impacts of a p associated with product sustainability. The cradle-to-gate life charcoal aims to determine the impacts of coconut, copra quantitatively and identify scenario improvements to reduce METHODS: Field observations were conducted in tall cocor	and exports. Life cycle assessment is a tool for oroduct system throughout its life cycle and e cycle assessment of copra and coconut she nd charcoal production from copra byproduct e the impacts and enhance sustainability.
Keywords: Coconut shell charcoal Copra Life cycle assessment Sustainability Tall coconut Toxicity	and coconut shell charcoal factories in Sukabumi, West Java, Indonesia. The life cycle assessment metho comprises the following four stages: goal and scope definition, inventory analysis, impact assessment, an interpretation. The scope of this study was based on land preparation, nurseries, planting, fertilization harvesting of mature coconuts, transportation of mature coconuts, copra production, transportation co coconut shells, and charcoal production. Ten impacts were calculated using the Center of Environmenta Science of Leiden University Impact Assessment baseline method with Simapro software. <b>FINDINGS:</b> This study obtained ten impact categories, not only the global warming potential impact simila to most studies of perennial crop products in Indonesia. Normalization results showed that the categor with enormous impacts on humans from coconut cultivation and copra processing activities had terrestria ecotoxicity potential. The largest impact on charcoal production was on the human toxicity potentia Separated coconut factories from plantations have a high impact because of high fuel transportation Four recommendation scenarios were formulated: 1) utilization of smoke from pyrolysis into liquid, 2 implementation of organic coconut cultivation practices, 3) integration of coconut plantations with copr and charcoal processing plants and processing smoke into liquid, and 4) combining scenarios 1, 2, and 3. 1 scenario 3, seven of ten impacts showed the lowest value among other scenarios. This scenario potential decreases the impact from 68.35 to 99.62 percent. The human toxic potential of coconut shell charcoal potential decreased from 59 to 19 kilogram 1,4-dichlorobenzene equivalent, and the global warmin potential decreased from 59 to 19 kilogram 1,4-dichlorobenzene equivalent. <b>CONCLUSION:</b> Life cycle assessment can evaluate the impacts of copra and coconut shell charcoal fror the coconut cultivation to the production stages. Opportunities for improvement can be identified fror the interpretation and hotspo	
DOI: 10.22034/gjesm.2023.04.01	the coconut cultivation to the production stages. Opportun the interpretation and hotspots. Scenario analysis results sl coconut agroindustry with coconut plantations, copra facto smoke in one location. This integration markedly reduces the	nities for improvement can be identified fror howed the potential of developing integrate ories, and charcoal factories to produce liqui impact due to the reduction of transportatio
DOI: 10.22034/gjesm.2023.04.01 This is an open access article under	the coconut cultivation to the production stages. Opportun the interpretation and hotspots. Scenario analysis results sl coconut agroindustry with coconut plantations, copra facto smoke in one location. This integration markedly reduces the	ities for improvement can be identified fror howed the potential of developing integrate ories, and charcoal factories to produce liqui impact due to the reduction of transportatio yrolysis.
	the coconut cultivation to the production stages. Opportun the interpretation and hotspots. Scenario analysis results s1 coconut agroindustry with coconut plantations, copra facto smoke in one location. This integration markedly reduces the fuel and emissions and the treatment of air pollution from p	ities for improvement can be identified fror howed the potential of developing integrate ories, and charcoal factories to produce liqui impact due to the reduction of transportatio yrolysis.
	the coconut cultivation to the production stages. Opportun the interpretation and hotspots. Scenario analysis results sh coconut agroindustry with coconut plantations, copra facto smoke in one location. This integration markedly reduces the fuel and emissions and the treatment of air pollution from p er the CC BY license ( <u>http://creativecommons.org/lice</u>	ities for improvement can be identified fror howed the potential of developing integrate ories, and charcoal factories to produce liqui impact due to the reduction of transportatio yrolysis.

Phone: +6281 3955 51950 ORCID: 0000-0003-2231-8143

Note: Discussion period for this manuscript open until January 1, 2024 on GJESM website at the "Show Article".

### INTRODUCTION

Coconuts (Cocos nucifera L.), one of the most important commodities of Indonesia, have a significant economic impact. Coconut is a plantation commodity with the third-largest area of production and productivity in Indonesia, after palm oil and rubber. According to the Food and Agriculture Organization (FAO), Indonesia was the largest coconut producer in 2019 and 2020, with a total production of 17.07–16.82 million tons of nuts, followed by the Philippines at 14.77–14.49 million tons and India at 14.68-14.69 million tons (FAO, 2021). The coconut area in the world was around 11.63 million hain 2019, 79.1% of which are found in three countries, namely the Philippines (31.4%), Indonesia (29.3%), and India (18.5%) (ICC, 2022). The Directorate General of Estate Crops (DGEC) reported that Indonesia has 3.4 million ha of coconut farms, which comprise 3.27 million hectares (ha) of tall coconut plantations and the remainder being hybrid coconut plantations (DGEC, 2022). Approximately 99.4% of tall coconut plantations are smallholder plantations cultivated by farmers in gardens and their yards in monocultures or mixed gardens, involving approximately 6.1 million coconut farming families. The coconut production in Indonesia is approximately 2.86 million tons, which is equivalent to copra, or approximately 14.3 billion coconuts assuming that 1 kg of copra is obtained from five coconuts (DGEC, 2022). The largest coconut plantation areas in Indonesia are found in the following provinces: Riau, North Sulawesi, East Java, Central Sulawesi, Central Java, North Maluku, and West Java (DGEC, 2022). Cianjur is a crucial coconut production area in West Java, with 8042 ha and 4252 tons, particularly in southern Cianjur. Coconut plants can be harvested from immature and mature plants. Immature coconuts are directly consumed while mature coconuts can be used as raw materials in various products. The coconut fruit comprises 35% coconut coir, 28% endosperm, 25% coconut water, and 12% coconut shells (Mawardi et al., 2016). The final production of coconut meat in Indonesia is divided into the following: copra (42.5%), coconut oil (46.9%), desiccated coconut (4.7%), and others (5.9%) (ICC, 2022). Almost every part of the coconut palm can be utilized to make high-value products; thus, the coconut is known as the "tree of life." However, the productivity of coconuts in Indonesia is still low. Therefore, increasing production by replanting unproductive palms, promoting good agricultural practices, and introducing high value in coconut plantations and products is necessary (Alouw et al., 2020). Regarding coconut exports, India, Indonesia, and the Philippines export 11, 9, and 13 types of coconut products, respectively (ICC, 2022). Copra and coconut shells are among the most exported products in Indonesia. The export of coconut shell derivative products in Indonesia is still dominated by nonactivated shell charcoal because it does not require activation processes. Charcoal can be used as a raw material for other derivative products, such as activated charcoal, biogas, biopellets, and bio-briquettes, which can be used for various applications (Yavari et al., 2021). Copra is a coconut intermediate product obtained by drying coconut meat and is typically used for cooking oil, food, beverages, and cosmetics. In 2019, 108.3 tons of copra were exported to various destination countries, such as Sri Lanka, Pakistan, and Malaysia (DGEC, 2022), increasing copra export from 2022 to 155.65 tons. A total of 0.81 tons of coconut shell can be obtained as a byproduct from 1 ton of copra (Kaseke, 2016). At the farm level, burning coconut shells into charcoal produces gas and dust pollutants, which can reduce the ambient air quality of the surrounding environment. Incomplete combustion produces various emissions, such as carbon oxide (CO), methane (CH<sub>4</sub>), ethylene ( $C_2H_4$ ), and other volatile organic compounds (VOCs) (Arena et al., 2016). Thus, controlling the environmental impact of charcoal production throughout its life cycle is necessary. Environmental impacts can be calculated using the life cycle assessment (LCA) method. LCA is a compilation and evaluation of the inputs, outputs, and potential environmental impacts of a product system throughout its life cycle (ISO, 2006). Climate change, followed by extreme weather patterns, is a considerable challenge for the entire agricultural system, including coconut plantations. Climate impacts are expected to become prominent by 2050 and will affect availability and utility (Pathiraja et al., 2015). Thus, a coconut development system and its derivatives must be environmentally friendly (Maliangkay and Matana, 2018). Sustainability and environment-friendly products are essential for building consumer confidence. One is the application of ecolabels (Rivanto et al., 2018). Ecolabel identifies the overall environmental performance of a product

			Impact categories									
Reference	Commodity	Scope	GWP	AP	EP	ADP	ADP- FF	HTP	TEP	FAP	POP	ODP
Suprihatin <i>et al.</i> (2015)	Palm oil	Cradle- to-gate	٧									
Siregar <i>et al.</i> (2015)	Palm oil	Cradle- to-gate	v									
Siregar <i>et al.</i> (2015)	Jatropha	Cradle- to-gate	v									
Yusuf <i>et al.</i> (2019)	Sago	Cradle- to-gate	٧									
Diyarma <i>et al.</i> (2019)	Arabica coffee	Cradle- to-gate	٧									
Pramulya <i>et al.</i> (2022)	Gayo arabica coffee green bean	Cradle- to-gate	v									
Gunawan <i>et al.</i> (2019)	Sugarcane	Cradle- to-gate	٧									
Parameswari <i>et al.</i> (2019)	Quinine	Cradle- to-gate	٧	٧	٧							
Mila et al. (2020)	Green tea	Cradle- to-gate	v	٧	٧			٧		٧	٧	
This study	Coconut	Cradle- to-gate	٧	٧	٧	٧	٧	٧	٧	٧	٧	٧

Table 1: Scope and impact categories of LCA studies in perennial crop products in Indonesia

Note: abiotic depletion potential (ADP), abiotic depletion potential (fossil fuels) (ADP FF), global warming potential (GWP), ozone layer depletion potential (ODP), human toxicity potential (HTP), freshwater aquatic ecotoxicity potential (FAP), terrestrial ecotoxicity potential (TEP), photochemical oxidation potential (POP), acidification potential (AP), eutrophication potential (EP).

or service based on life cycle considerations (Setiawan et al., 2019). The results of the LCA calculations can be used as the basis for type III ecolabel or environmental product declaration (EPD). An LCA study of copra and coconut shell charcoal products should be conducted at the cultivation stage (cradleto-gate). Most LCA studies on plantation products in Indonesia have been conducted on palm oil (Suprihatin et al., 2015; Siregar et al., 2015), quinine (Parameswari et al., 2019), jatropha (Siregar et al., 2015), sago (Yusuf et al., 2019), and arabica coffee (Diyarma and Bantacut, 2019). The impact categories from other studies generally only considered global warming potential, acidification, and eutrophication. Thus, this study considered additional impact categories, such as ecotoxicity and human toxicity potential. Table 1 shows the impact categories and scope used in the LCA study of perennial crop products.

Except for the impact categories, minimal attention has been provided to the agronomic aspects of perennial or plantation crops in LCA because of the limited data available and the lack of methodological guidelines to explain the entire life cycle, especially the agricultural/plantation aspects. Calculating the entire lifespan of perennial crops within the LCA is necessary (Diyarma and Bantacut, 2019; Bessou et al., 2013). LCA studies of coconut-derived products in Indonesia have been limited to gate-to-gate or production aspects, such as coconut shell liquid smoke (Yuliansyah, 2019). As a leading export product, evaluating the environmental impact of copra and charcoal products is important to improve their environmental performance such that they can increase product competitiveness and can be promoted as environmentally friendly products. This study can also be a reference to the LCA of other derived products, such as coconut cooking oil, activated carbon, bio-briquette, and bio-pellet. This study aimed to analyze inventory by identifying inputs and outputs, calculating the impacts of coconuts, copra, and coconut shell charcoal using the LCA approach, and identifying improvement scenarios to reduce these impacts and improve sustainability. This study was conducted on coconut plantations in Agrabinta, South Cianjur, and a copra-charcoal factory in Sukabumi, West Java, Indonesia, from 2020 to 2021.

# **MATERIALS AND METHODS**

This study was based on the LCA framework following the ISO 14044 guidelines, which comprises several stages: 1) goal and scope definition, 2) life cycle inventory (LCI), 3) life cycle impact assessment (LCIA), and 4) interpretation followed by improvement recommendations.

### Goal and scope definition

An LCA study was conducted to quantify the impacts of coconuts on farms, copra, and coconut charcoal. This study aimed to identify hotspots and opportunities for improvement. The scope of this study was cradle-to-gate, starting from preparation of coconut land and nurseries, planting, fertilization, and harvesting mature coconuts, which had been conducted for 42 years, to transporting coconuts from farm to factory, copra production in the factory, and charcoal production (Fig. 1). Forty-two years was considered to be the coconut age because it is necessary to calculate the entire lifespan of the perennial crop within the LCA (Bessou *et al.*, 2013).

# Life cycle inventory (LCI)

The LCI stages include data collection, calculation, validation, and linkage with process and function

units based on mass and energy balances. The data comprised primary (foreground) data from plantations and secondary (background) data from the literature, Ecoinvent 3.5, and agri-footprint databases. The Technical Instructions for Tall Coconut Cultivation of the Palma Plantation Research Institute (PPRI) collected data on planting, fertilization, and maintenance of coconut plants (PPRI, 2015). The output comprised primary products, co-products, and emissions. Inventory analysis also addresses allocation mechanisms to discover the processes shared with different production systems. The mass balance determines allocation. The inventory analysis of this LCA study used 1 ha of land for coconut plantations as the basic unit for the unit function of a 1 ton mature coconut on the farm. The impact study normalized the unit function based on the plantation yield of 1 ton of copra and 1 ton of coconut charcoal.

## Life cycle impact assessment (LCIA)

According to ISO 14044, the mandatory elements of LCIA include the selection of impact categories, classification of LCI results, and characterization or calculation of category indicator results. The characterization is calculated using Eq. 1 (Heijungs *et al.*, 2004).

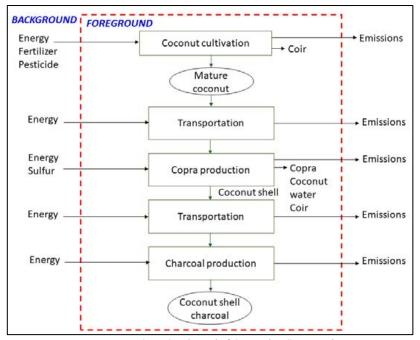


Fig. 1: System boundary (scope) of the LCA (cradle-to-gate)

$$IRc = \sum_{s} CFcs x ms, \qquad (1)$$

where:

IR : indicator results for impact category c;

 $CF_{cs}$  : characterization factor that connects inventory s with impact category c;

m<sub>c</sub>: amount or mass of inventory s.

The impact assessment calculation was performed using SimaPro software version 9.3, Faculty License. The selected impact assessment method was the Center of Environmental Science of Leiden University Impact Assessment (CML 2001-IA baseline) because it is the most widely used impact calculation method in LCA studies in the agriculture and food product (agri-food) sectors (Merchan and Combelles, 2012). CML 2001 uses a midpoint approach, which includes all emission- and resource-related impacts (Guinee, 2002). The mandatory impacts (baseline) in the CML 2001-IA baseline comprise 11 midpoint categories: ADP, ADP-FF, GWP100, ODP, HTP, FAP, marine aquatic ecotoxicity potential (MAP), TEP, POP, AP, and EP. MAP was excluded from this study because the characterization model of this impact category is still debatable due to the absence of evidence regarding increased pollutants in seawater caused by atmospheric emissions (Wiloso et al., 2019; Heijungs et al., 2004). A normalization procedure was performed to identify the most significant impact categories for humans.

### Interpretation and recommendation

The results of the LCI and LCIA stages should be interpreted considering the objectives and scope of the study. During the interpretation stage, inferences were made from the resultant hotspots, specifically the stages with the most substantial impact categories that played the most significant role. Scenarios for improvement were also identified, and the impact reduction was calculated.

## **RESULTS AND DISCUSSION**

# Life cycle inventory

The data revealed that 1 hectare (ha) of tall coconut plantations has generated an average of 1235 mature coconuts/ha/year since the sixth year of planting. The weight of each tall coconut was approximately 1.4 kg, which is equal to 1729 tons/ha/year. Table 2 shows the input and output data from the Inventory of Tall Coconut cultivation for one cycle (42 years) within the scope of the cradle-to-farm gate. These activities begin with land preparation, nurseries, planting, fertilization, and harvesting, including transportation to the warehouse and coconut husk stripping. The distance between the plantation and the warehouse was 6.2 km. The production site is in the same area as the coconut plantation; thus, the transportation of supporting materials, such as fertilizers and pesticides, is zero (0).

Land preparation comprised several stages: land clearing, establishment of plant lines, and creation of planting holes. The initial land for the Tall Coconut Plantation at the Agrabinta Plantation was an acacia wood secondary forest. Land clearing is performed by chopping trees using an ax to cut shrubs and small trees and a chainsaw to cut down giant trees. The average time to cut down acacia trees using a chainsaw on a 25% sloping topography is 0.06 h/tree (Wulan et al., 2020). The number of acacia trees per 1 ha was 647; therefore, chopping an acacia tree on 1 ha of land takes 38.82 h. Logging was performed using a gasoline-fueled chainsaw with a requirement of 3 L/h and mixed with oil at a ratio of 25:1 (Dulsalam et al., 2018; Faqih et al., 2018). The following process involved land preparation using a diesel-fueled fourwheeled tractor with a disk plow, which takes 7.5 h/ ha with a diesel fuel consumption of 6.498 L/h (Murti et al., 2016). Processing 1 ha of land requires as much as 49 L of diesel fuel. The polybag used for seedlings was black polyethylene with a length of 40 cm, a height of 50 cm, and a thickness of 0.18-0.10 mm (16–17 pieces of polybag/kg). Plating 160 seeds over 1 ha took 160 polybags weighing 10 kg. Fertilization was performed until the seedlings were eight months old based on the PPRI guidelines. Table 3 shows the dosage of fertilizers during seedlings, and Table 4 shows the dosage during fertilization after planting. The types of fertilizers used are Urea (Nitrogen source), P<sub>2</sub>O<sub>5</sub> or SP-36 (phosphor source), KCl (Potassium source), Kieserite (Magnesium source), and Borax (Boron source). Intensive fertilization only lasts until the fourth year, after which poultry manure is given annually at the rate of 5 kg/tree/year.

The primary outputs of tall coconut cultivation are coconut bunches and biomass from coconut leaves and fallen leaf midribs. The amount of fallen leaves is estimated to be 5 kg/ha/year, with the leaf midrib

#### T. Puspaningrum et al.

Process stage	Input/output	Amount	Unit
Input			
	Gasoline fuel	116.46	L
Land preparation	Oil	4.66	L
מוים פרכפמומנוטוו	Diesel fuel	49	L
	Polybag	10	kg
	Coconut seeds	160	pcs
	Urea	10.4	kg
	Phosphorous pentoxide (P <sub>2</sub> O <sub>5</sub> )	7.2	kg
Nursery/ seedlings	Potassium chloride (KCl)	18.4	kg
,, ,	Kieserite	4.8	kg
	Herbicide	0.6	kg
	Insecticide	0.6	kg
	Fungicide	0.6	kg
Planting	P <sub>2</sub> O <sub>5</sub>	4.8	kg
rianung	Urea	272	kg
	P <sub>2</sub> O <sub>5</sub>	192	kg
Fertilization	KCI	464	kg
Fertilization	Kieserite	80	kg
	Borax	9.6	kg
	Poultry Manure	15,200	kg
Harvesting	Fuel	2,901.6	L
Output			
Harvesting	Coconuts	62,244	ton
	- Coconut grains	41,349	ton
	- Coconut coir	20,895	ton
Biomass	Coconut leaves	95,020	ton
	Coconut midrib	52,053	ton

### Table 2: Inventory input of coconut cultivation (1 ha in one cycle – 42 years)

### Table 3: Fertilizers dosage during seedlings (PPRI Guideline)

Fertilizers				Seedling a	ge (month)			
(g/seed)	1	2	3	4	5	6	7	8
Urea	5	5	5	10	10	10	10	10
P <sub>2</sub> O <sub>5</sub>	0	0	15	0	0	0	0	0
KCI	10	10	10	15	15	15	20	20
Kiserit	5	0	5	0	10	0	10	0

Table 4: Fertilizers dosage during fertilization (PPRI Guideline)

<b>Fortilizers</b>		Amount (g/tree/year)					
Fertilizers -	Year I	Year II	Year III	Year IV			
Urea	250	250	500	700			
P <sub>2</sub> O <sub>5</sub>	175	175	350	500			
KCI	350	350	700	1500			
Kieserite	50	100	150	200			
Borax	-	10	20	30			

weighing up to 188.56 kg/tree. The biomass falls to the ground and decomposes if left unmanaged. The harvested coconuts were transported to a copra factory in Sukabumi, West Java. Copra-processing inventories were justified on the basis of the number

of coconuts per hectare in one cradle-to-gate cycle. The activity began by transporting raw materials from the coconut warehouse in the Agrabinta plantation to the copra factory at a distance of 142 km. The total input of coconut grains used was 41,349 tons.

Process	Input/Output	Amount	Unit (Per 1 ton of Copra)
	Input		
Transportation of harvested	- Mature coconut	4.168	ton/ton
coconut	- Diesel fuel	0.045	GJ/ton
(142 km)		Output	
	- Mature coconut	4.168	ton/ton
	Input		
	- Sulfur	0.001	ton/ton
Transportation of sulfur (110 km)	- Gasoline	0.036	GJ/ton
		Output	
	- Sulfur	0.001	ton/ton
	Input		
	- Mature coconut	3.182	ton/ton
	- Sulfur	0.001	ton/ton
	- Electricity	0.023	GJ/ton
Due du etien of comme	Output		
Production of copra	- Copra	1.000	ton/ton
	- Water vapor	0.953	ton/ton
	- Coconut water	0.752	ton/ton
	- Coconut coir	0.161	ton/ton
	- Coconut shell	0.989	ton/ton

#### Table 5: Inventory data of copra product (unit function: 1-ton copra)

Coconut grains that arrive at the factory are sorted and cleaned from the remaining fibers in the coconut shell. The coconut was split and dried in a drying chamber. Fumigation was conducted on the first and second days of drying using 0.2 kg of sulfur for each drying room with a capacity of approximately 2000 coconuts. Fumigation aims to clean and prevent fungal contamination in dried coconut meat (Najamuddin *et al.*, 2020). Table 5 presents the inventory data for the copra products.

Table 5 shows that the highest material inventory hotspot was mature coconuts at 4.168 tons/ton copra. The entire copra production is traditionally processed; machines or equipment that require large amounts of energy are not used. The use of energy in the form of electricity in copra production shows a small ratio to copra products because it is only used for lighting. Coconut shell charcoal is produced by burning coconut shells sourced from the byproducts of copra processing. The coconut shell used as a raw material for charcoal affects the mass allocation of the copra. Table 6 reveals that the highest inventory hotspot is the use of coconut shells and fibers, which is 5601 tons/ton of charcoal.

Pyrolysis produces charcoal, ash, and combustible substances containing various compounds. Of the charcoal products produced, 11% are raw or immature charcoal (Darmawan et al., 2015). Ash is produced from charcoal processing fuel because the furnace in which the fuel is only partially closed is still in operation. The burning substances from smoke due to pyrolysis contain various compounds, such as water vapor, gases, and VOCs. Odor emissions and the formation of photochemically reactive species are the most influential impacts associated with VOCs in the environment (Reyes et al., 2020). During fuel combustion, the combustible substances contain only CO, and dihydrogen oxide (H,O). H,O and gas-containing components CO, CO<sub>2</sub>, hydrogen (H), CH<sub>4</sub>, and C<sub>2</sub>H<sub>4</sub> were produced during pyrolysis as much as 18.97%, 35.63%, 0.23%, 4.02%, and 2.30%, respectively, and other volatile matter as much as 18.24% of the charcoal (Fagberni et al., 2001). The amounts of combustible substances in the charcoal are listed in Table 7.

### Life cycle impact assessment (LCIA)

The environmental impact analysis of coconut cultivation comprised 10 impacts based on the CML 2001-IA baseline method. Table 8 shows the potential impacts of mature coconuts in this study compared with Indonesia, India, and the Philippines from the Agri footprint.

The Agri-footprint 6 database (a, b, c) uses economic

### Life cycle assessment of coconut-charcoal

Process	Input/output	Amount	Unit (Per 1-ton charcoal)
Transportation of coconut	Input		
shell from copra factory to	<ul> <li>Coconut shell + coconut coir</li> </ul>	7.337	ton/ton
charcoal factory	- Gasoline	1.305	GJ/ton
(11 km)	Output		
	<ul> <li>Coconut shell + coconut coir</li> </ul>	7.337	ton/ton
	Input		
	- Coconut shell	3.069	ton/ton
	- Coconut shell (firing)	1.498	ton/ton
	- Coconut coir (firing)	0.105	ton/ton
	- Electricity	0.150	GJ/ton
Charges I production	Output		
Charcoal production	- Coconut charcoal	1.000	ton/ton
	<ul> <li>Half-baked coconut charcoal</li> </ul>	0.111	ton/ton
	- Ash of coconut shell	0.020	ton/ton
	- Ash of coconut coir	0.020	ton/ton
	- Burning substance from firing	1.651	ton/ton
	- Burning substance from pyrolysis	1.958	ton/ton

## Table 6: Inventory data of coconut charcoal product (unit function: 1-ton coconut shell charcoal)

Table 7: Composition of burning substance (smoke) from charcoal production per 1-ton charcoal

Subst	ances	Amount (ton)
Burning substance from firing		
-	CO <sub>2</sub>	1.486
-	H <sub>2</sub> O	0.166
Burr	ning substance from pyrolysis	
-	H <sub>2</sub> O	1.161
-	CO	0.190
-	CO <sub>2</sub>	0.356
-	Н	0.002
-	CH <sub>4</sub>	0.040
-	C <sub>2</sub> H <sub>4</sub>	0.023
-	VOC	0.182

#### Table 8: Potential value of impact categories per 1 ton of coconut

Impact	l la ita	Coconut	Coconut	Coconut	Coconut
category	Units	(this study)	(Indonesia) <sup>a</sup>	(India) <sup>b</sup>	(Philippines) <sup>c</sup>
ADP	kg Sb eq	2.58x10 <sup>-3</sup>	2.43x10 <sup>-4</sup>	3.36x10 <sup>-3</sup>	2.83x10 <sup>-4</sup>
ADP FF	MJ	434.19	363	3.87x10 <sup>3</sup>	481
GWP100	kg CO₂ eq	40.02	1.06x10 <sup>3</sup>	413	344
ODP	kg CFC-11 eq	5.41x10 <sup>-6</sup>	3.35x10 <sup>-6</sup>	3.42x10 <sup>-5</sup>	4.05x10 <sup>-6</sup>
HTP	kg 1,4-DB eq	50.69	5.87	61.1	11.6
FAP	kg 1,4-DB eq	22.40	67.5	289	318
TEP	kg 1,4-DB eq	9.53	5.45	22.9	23.6
POP	kg C₂H₄ eq	0.05	-6.52x10 <sup>-3</sup>	-0.49	-5.35x10 <sup>-3</sup>
AP	kg SO₂ eq	0.26	0.32	8.74	0.431
EP	kg PO₄ eq	0.06	0.78	5.36	0.66

<sup>a</sup>Agri-footprint 6 database (coconuts at orchard {ID}, economics) <sup>b</sup>Agri-footprint 6 database (coconuts at orchard {IN}, economics)

<sup>c</sup>Agri-footprint 6 database (coconuts at orchard {PH}, economics)

allocation, whereas the current study utilizes the mass allocation method for the LCI. This database covers various natural resources, such as water, land occupation, land transformations, and inputs, which include fertilizers, lime, capital goods, and energy use for field management and irrigation. Specific fertilizer amounts were quantified on the basis of the total NPK and the relative amounts of fertilizer consumed

by type in Indonesia by the International Fertilizer Association (IFA, 2021). The total pesticide use in the Agri-footprint database is based on a pesticide model specific to crop-country combinations. Describing coconut plant varieties is necessary; thus, this study used an inventory based on PPRI guidelines for tall coconuts and live field observations. The crop yields of Agri-footprint 6 were derived from FAO statistics using a five-year average (2014-2018). This study covers land preparation and harvesting for up to 42 years. The length of the crop cycle is a key parameter that must be considered in the LCA of perennial crops (Bessou et al., 2013). Fig. 2a shows the percentage impact at each stage of the coconut production process. By contrast, Fig. 2b shows the normalization results for the most influential coconut cultivation activities. LCA contribution analysis of coconut cultivation showed that fertilization was the most critical contributor to these impacts.

Fig. 2 shows that the value of any impact is unrelated to the relevance of the effect because each impact has a unique unit. Normalization was performed in accordance with the ISO 14044:2006 standard. Ranking categories with the same unit based on their influence on person-equivalent is feasible. According to the normalization, TEP has the most significant impact of 9.53 kg 1,4-DB eq/ton harvested coconut. The 1,4-DB (dichlorobenzene) eq unit is the normalized outcome of the ecotoxicity impact and is used to compute the emissions of each dangerous substance in 1,4-DB equivalent units (Singh et al., 2018). TEP and FAP encompass the effects of toxicity on the environment, specifically in terrestrial and freshwater environments. Toxicity impacts involve various indicators that cause environmental harm based on the inherent toxicity and potential exposure to a compound (Tagliaferri and Lettieri, 2019). Fertilization causes the most significant ecotoxicity effects due to various chemical fertilizers (Merchan and Combelles, 2012). The effects of TEP are the most severe because they are linked to chemical fertilizers and pesticides, which directly impact the plantation land. Land exposed to chemical fertilizers for an extended period can leave harmful residues on the soil. The ADP FF impact represents the amount of energy in MJ for fossil resources utilized as energy or fuel. By contrast, ADP is expressed in stibium equivalent units (Sb eq), representing elements of abiotic energy. The stages of fertilization and land preparation primarily influenced this effect. This category of environmental consequences is impacted mainly by the rate at which nonrenewable or finite resources are extracted (Farinha et al., 2019). The impact of ADP is mainly influenced by chemical fertilizers and land preparation by heavy equipment using fossil fuels. The next potential impact is acidification caused by the sulfur dioxide  $(SO_2)$ reaction with water in the atmosphere (Acero et al., 2017). Acid-deposition gases include ammonia (NH<sub>2</sub>), nitrogen oxides (NOx), sulfur oxides (SOx), and HCl.

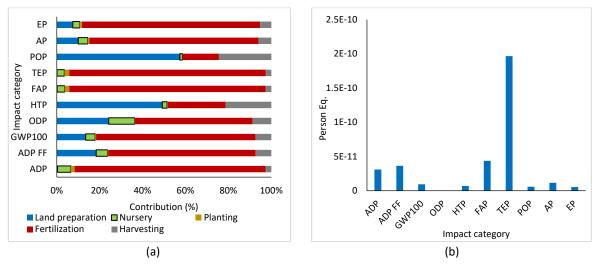


Fig. 2: Impact of coconut cultivation a) Percentage of the contribution of the coconut cultivation process, b) Normalization of impact category

#### T. Puspaningrum et al.

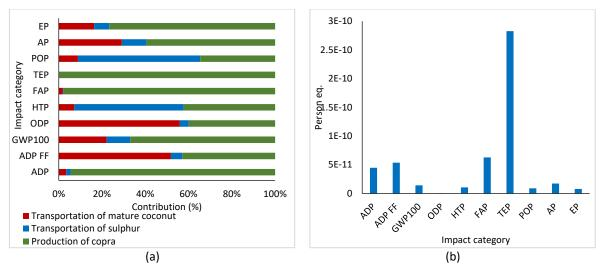


Fig. 3: Impact of copra production a) Percentage of the contribution of copra production, b) Normalization of impact category

Acidification also refers to lowering the soil pH by adding nitrogen, which can have various direct and indirect effects on plant growth (Clark et al., 2013). Coconut has a relatively low GWP100 value when compared to other plantation crops, such as palm oil, jatropha, and quinine salt, with 1378 kg CO, eq/ton palm oil, 817.25 kg CO<sub>2</sub> eq/ton jatropha (Siregar et al., 2015), and 1533 kg CO, eq/ton quinine (Parameswari et al., 2019). Coconut plants do not require extensive maintenance after fruiting, particularly with chemical fertilizers and pesticides. The coconuts were analyzed at 42 years of age; thus, the age of the crop cycle also affected the degree of impact (Bessou et al., 2013). Crops produce additional fruits as age increases. The influence of crops on the cultivation period was relatively minimal. The copra production system involves transporting raw coconut grains from the warehouse, transferring sulfur-supporting materials from the producer, and processing coconuts into copra. The percentage impacts of the transportation and copra production stages are shown in Fig. 3a. Meanwhile, the normalization results are presented in Fig. 3b.

The use of sulfur in the fumigation process caused a high impact on processing. By contrast, the magnitude of the impact on transportation was due to the use of gasoline to transport coconuts from the warehouse to a copra factory. The number of impact categories is listed in Table 8. The normalization results in Fig. 3b show that the categories of impacts with the most significant influence were almost the same as those on cultivation activities. TEP still demonstrated the most significant impact because most impacts were still influenced by coconut cultivation activities. The system limitation in copra production is cradle-to-gate; therefore, the impact of coconut cultivation is included in the copra product system. The ADP FF impact category remained the next most important factor due to the use of fossil fuels in the copra production system. The energy used in copra production comes from the gasoline utilized for transporting raw materials, supporting materials, and lighting. ADP FF increased to 1683.58 megajoules (MJ)/ton of copra from 434.19 MJ/ton of coconut grains. Another impact was observed for acidification. The use of sulfur in the fumigation process influences this potential impact. The potential impact of acidification has almost doubled from 0.26 kg SO<sub>2</sub> eq/ton coconut to 0.48 kg SO<sub>2</sub> eq/ ton copra. The use of sulfur also affects the category of HTP impact, which increases by 30.73 kg 1.4 DB eq. Burning sulfur produces SO, gas, which harms human health because it can cause respiratory problems and lung damage considering long-term exposure (Cahyono, 2011). Excess sulfur can irritate the cornea and cause blindness (Najamuddin et al., 2019). The subsequent impact was GWP, which has the potential global impact. The gases that affect

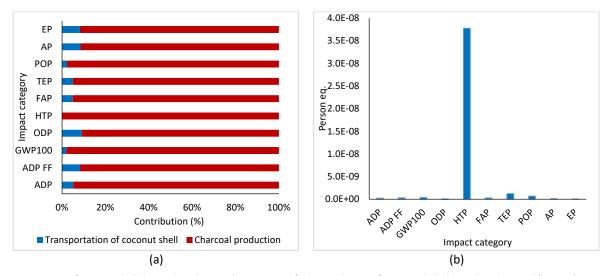


Fig. 4: Impact of coconut shell charcoal production a) Percentage of the contribution of coconut shell charcoal production, b) Normalization of impact category

Impact category	Units	Copra	Coconut shell charcoal
ADP	kg Sb eq	3.78 x 10 <sup>-3</sup>	0.02
ADP FF	MJ	1,683.58	8,651.17
GWP100	kg CO₂ eq	70.74	1,753.55
ODP	kg CFC-11 eq	1.87 x 10 <sup>-5</sup>	9.47 x 10 <sup>-5</sup>
HTP	kg 1,4-DB eq	81.42	292,487.52
FAP	kg 1,4-DB eq	32.50	140.96
TEP	kg 1,4-DB eq	13.72	58.50
POP	kg C₂H₄ eq	0.08	5.58
AP	kg SO₂ eq	0.48	2.58
EP	kg PO₄ eq	0.10	0.54

Table 9: Potential value of impact categories per 1 ton of copra and 1 ton of coconut shell charcoal

GWP include carbon dioxide  $(CO_2)$ , methane  $(CH_3)$ , nitrogen oxides (NO<sub>2</sub>), hydrofluorocarbons (HFCs), perfluorocarbons (PFCs), and sulfur hexafluoride (SF6) (IPCC, 2006). The analysis shows that copra production produces a GWP100 of 70.74 kg CO, eq/ton of copra in a cradle-to-gate. If copra is only seen from the gate-to-gate scope, from raw material transportation to product processing, then GWP100 emissions are only 30.72 kg CO<sub>2</sub> eq/ton of copra. Copra production has a low impact because it uses traditional methods and is primarily performed by manpower. In the Republic of Fiji, copra production through solar drying with manual labor contributes zero emissions (Charan, 2020). For consumption in the UK, copra emissions are 270 kg CO<sub>2</sub> eq/ton copra (Audsley et al., 2009). Differences in technique and process technology, use of materials and energy, and the effect of transportation distance cause variations in impact. Charcoal production comprises shell transportation from the copra factory to the charcoal factory and shell processing into charcoal. Based on the LCIA, the processing of the shell into charcoal had a substantially significant impact compared with the transportation stage for all the impact indicators. The percentage of impact from the transportation and coconut–shell charcoal production stages is shown in Fig. 4a, and the normalization results are depicted in Fig. 4b. The potential values for each impact are presented in Table 9.

On a cradle-to-gate basis, charcoal production uses copra byproduct shells as the raw material, with 23.72% of the coconut grains processed into copra. The existence of an allocation method may affect the processes of previous stages. The calculation results of potential impacts in Table 9 show that all impact categories increased, particularly HTP. The toxic impact of charcoal preparation is obtained from the accumulation of coconut cultivation, coconut transportation, copra production, and shell transportation because the scope of this study is cradle-to-gate.

Normalization was performed for the 10 impact categories to assess the importance of the different impact categories (Wagner and Lewandowski, 2017). The order of impact (from highest to lowest) was HTP, TEP, POP, GWP100, ADP FF, FAP, ADP, AP, EP, and ODP, with person-equivalent values as shown in Fig. 4b. HTP is the impact category with the largest influence on the charcoal product system, which is mostly due to pyrolysis. HTP is a calculated index that reflects the potential hazard of a chemical unit released into the environment and is based on the inherent toxicity of a compound and its potential dose (Acero et al., 2017). During pyrolysis, smoke is released through kiln-drum smoke containing compounds or emissions, including CO, CO<sub>2</sub>, H, CH<sub>4</sub>, C<sub>2</sub>H<sub>4</sub>, and VOCs. CO emissions provide significant contributions under scarce oxygen, poor mixture preparation, air entrainment, and incomplete combustion in traditional pyrolysis processes (Gunasekar et al., 2020). Smoke was immediately released into the air because pollution control was not conducted. This uncontrolled air pollutant is similar to biomass burning in the open field, producing primary organic aerosols and VOCs in the atmosphere (Fang et al., 2021). Biomass burning is a significant air pollution source, with global, regional, and local impacts on air quality, public health, and climate (Chen et al., 2017). Water vapor is produced by burning raw materials and ash from coconut shells and fiber fuels. The smoke produced from pyrolysis harms human health and the environment because it can interfere with breathing and vision (Supraptiningsih, 2020). Exposure to coconut shell charcoal smoke can cause skin, eye, and gastrointestinal irritation (Abdollahi and Hosseini, 2014). The small particle can reach the alveolar region of the respiratory system depending on the inhaled particle size distribution. The fine particles penetrate the alveolar region and might be absorbed into the bloodstream of the human body (Chen et al., 2017). This impact leads to charcoal factories that are located far from copra factories and settlements to avoid exposure to pollution in

664

the wide community. HTP is also affected by the use of fossil fuels for transportation and fossil-fueled electricity production (Acero et al., 2017). In the activated carbon production from coconut shells, HTP also has the highest impact (Arena et al., 2016). The impact significantly increased photochemical oxidation potential (POP), which increased to 5.58 kg C<sub>2</sub>H<sub>4</sub> eq/ton coconut shell charcoal. Photochemical oxidant formation occurs in relatively stagnant air under sunlight, low humidity, nitrogen oxides, and VOCs (Wang et al., 2021). The GWP100 in the charcoal product system also increased to 1.75 tons CO, eq/ ton coconut shell charcoal. The gas emissions due to pyrolysis significantly affect the GWP potential. By contrast, the GWP study of coconut shell charcoal in other factories within the gate-to-gate scope resulted in an impact of 0.18 tons CO, eq/ton of coconut shell charcoal (Yuliansyah, 2019). The charcoal production system was limited to transporting coconut shells from the market to a factory located 17 km away. In pyrolysis, a kiln drum connected to a condenser produces liquid smoke. The smoke from the pyrolysis results is accommodated in the condenser using this technology such that the emissions do not pollute the environment and the resulting impact is negligible.

### Interpretation and improvement recommendations

An enormous percentage of contribution to the impact of environmental pollution (hotspots) occurred at the charcoal production stage, particularly during the pyrolysis process, based on LCI and LCIA. HTP was the most significant impact category for charcoal production. The high impact of HTP is due to exhaust gas emissions in the form of smoke during pyrolysis. Copra production has negligible potential impact because the process is still traditional and does not require significant resources or energy. Compared with other plantation crops, coconuts have minimal impact because of the slightly intensive cultivation and maintenance processes and a large amount of production due to the plant age. The impact allocation is small because it uses a cradle-to-gate system limitation from the beginning of land preparation to the harvesting of a 42-year-old coconut plant due to the large number of coconuts produced. Opportunities to reduce the impacts of the coconut shell charcoal are still available based on the interpretation. Therefore, a baseline scenario, existing conditions, and four improvement scenarios were developed without considering the technical and economic aspects. Improvement scenarios were identified for all activities, including coconut cultivation, copra production, and charcoal production. Several formulation improvement scenarios are presented as: 1) utilizing pyrolysis smoke for liquid smoke production, 2) implementing organic coconut farming, 3) developing decentralized coconut plantations integrated with a copra-charcoal factory and producing liquid smoke, and 4) applying scenarios 1, 2, and 3. The 10 impacts considered in this scenario analysis are presented in Fig. 5. Normalization was performed for the four scenarios to identify the influence level of each impact category. The normalization results show that compared with the existing condition, the effect of each impact category on the person equivalent is significantly reduced (Table 10).

In Scenario 1, the smoke from pyrolysis was processed into liquid smoke. The decrease in impact was due to the pyrolysis of smoke containing H<sub>2</sub>O, CO, CO<sub>2</sub>, H, CH<sub>4</sub>, C<sub>2</sub>H<sub>4</sub>, and VOCs connected to the condenser. The GWP of liquid smoke from coconut charcoal was studied, and the impact of pyrolysis was found to be 0.075 tons  $CO_2$  eq/ton charcoal. This impact is smaller than that in the current study, which produced 1.65 tons of CO<sub>2</sub> eq/ton charcoal. The calculation results show that scenario 1 can potentially reduce the impact of GWP to 0.2 tons CO<sub>2</sub> eq/ton coconut shell charcoal (cradle-to-gate scope). In addition to controlling air pollution and reducing emissions, liquid smoke can also increase the added value of coconut derivatives. Coconut coir, which is another byproduct, can be used as tar adsorbent in liquid smoke (Sari et al., 2021). The liquid smoke condensation process is disregarded because it is not included in the coconut shell charcoal product system. In Scenario 2, organic farming was applied to coconut cultivation. Organic coconut farming can produce organic-based products that increase with rising health awareness among people (Alouw et al., 2020). Ecotoxicity and human toxicity in organic and low-input farming systems are lower than that in conventional farming systems (Alaphilippe et al., 2013). The fertilization stage in coconut cultivation significantly contributed to almost all impact categories due to the LCA under existing conditions. Petroleum fuel can also be replaced with fuel from vegetable oil (bioenergy) at the land

665

preparation stage. Gasoline and oil for cutting trees were replaced with biofuel and bio-oil (lube oil), whereas diesel used for cultivating land with tractors was replaced with biodiesel. Scenario 2 showed a decrease in most of the impacts compared to the current conditions, but the impact categories of acidification and eutrophication increased. These results indicate that manure increases the incidence of SO<sub>2</sub> emissions, which causes acidification, and raises the amount of N and P nutrients, which cause eutrophication. Similarly, applying organic farming to apple plantations also raises acidification due to the use of compost (Alaphilippe et al., 2013). Scenario 3 applied the concepts of integrated coconut plantations, copra factories, and coconutshell charcoal factories. Coconut plantations were maintained under conventional conditions in this scenario. The integrated coconut agroindustry is developed near the warehouse of harvested coconut, which is 6.2 km away from the coconut plantation. The copra and charcoal factories are located in one area, that is, the warehouse; thus, does not require transportation. This concept aims to reduce the use of fuel oil for the transportation of coconut grains to the copra factory and shell transportation from the copra factory to the charcoal factory. Transportation is an activity that significantly contributes to the impact, especially ADP FF. This scenario still considers the transportation of sulfur from producers in Bandung to plantations in Agrabinta at a distance of 162 km. The emission reduction from charcoal production was achieved by producing liquid smoke. If liquid smoke is produced, then the smoke due to pyrolysis containing various gas emissions will be accommodated in the condensation pipe to prevent its entrance in the air and avoid potential impacts. Liquid smoke affects the LCA only for the usage of smoke from pyrolysis, but the production process of liquid smoke is not included in the system product of charcoal LCA. Scenario 4 combines the concepts of Scenarios 1, 2, and 3. The impact analysis results in Scenario 4 also decreased the impact but required additional implementation effort. Further implementation can also utilize charcoal as biochar to replace herbicides (Yavari et al., 2022). Table 10 shows that the highest level of influence changed from the HTP to the TEP in all scenarios. The decrease in HTP in the individual units was due to reduced toxic chemicals from fertilizers, fossil fuels, and various gas emissions

T. Puspaningrum et al.

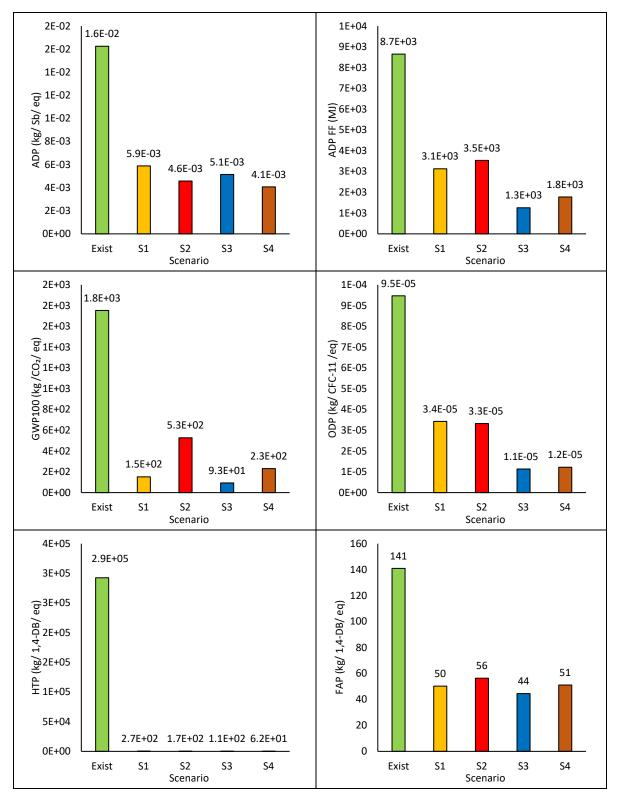
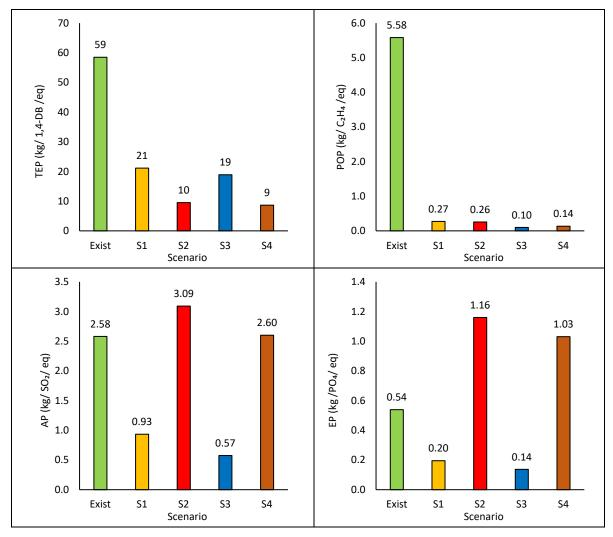


Fig. 5: Ten impact potential categories of coconut shell charcoal from each scenario compared with the existing condition

Global J. Environ. Sci. Manage., 9(4): 653-672, Autumn 2023



Continued Fig. 5: Ten impact potential categories of coconut shell charcoal from each scenario compared with the existing condition

Table 10: Normalization of impact category from each scenario compared with the existing condition	Table 10: Normalization	of impact category from e	ach scenario compared	with the existing condition
--	-------------------------	---------------------------	-----------------------	-----------------------------

Impact category (Person eq.)	Exist	Scenario 1	Scenario 2	Scenario 3	Scenario 4	Decrease in scenario 3 (%)
ADP	1.92E-10	6.94E-11	5.40E-11	6.07E-11	4.80E-11	68.35
ADP FF	2.75E-10	9.96E-11	1.12E-10	4.00E-11	5.65E-11	85.47
GWP100	3.49E-10	3.03E-11	1.05E-10	1.85E-11	4.59E-11	94.69
ODP	1.06E-12	3.84E-13	3.72E-13	1.27E-13	1.37E-13	88.01
НТР	3.77E-08	3.52E-11	2.18E-11	1.41E-11	7.99E-12	99.96
FAP	2.72E-10	9.71E-11	1.09E-10	8.59E-11	9.86E-11	68.43
TEP	1.21E-09	4.36E-10	1.96E-10	3.89E-10	1.78E-10	67.70
POP	6.59E-10	3.22E-11	3.03E-11	1.19E-11	1.60E-11	98.19
AP	9.16E-11	3.32E-11	1.10E-10	2.04E-11	9.24E-11	77.73
EP	4.09E-11	1.48E-11	8.79E-11	1.04E-11	7.81E-11	74.64

due to pyrolysis. Scenario 3 demonstrated the most significant reduction in the impact categories among all the scenarios. Scenario 3 had the lowest 7 of 10 impacts among other scenarios, namely ADP-FF, GWP100, ODP, FAP, POP, AP, and EP (Fig. 5 and Table 10). Scenario 3 integrated coconut plantations, copra factories, charcoal factories, and coconut shell liquid smoke in one location without implementing organic coconut cultivation. Conventional farming practices for coconut cultivation are currently considered beneficial because coconut cultivation does not require intensive care and is highly resistant to pests or diseases. Coconut plants can generally last for a sufficiently long period of up to 60 years. The impacts decrease when the accumulation of manufactured products increases. Organic coconut cultivation can be applied if organic certification of coconut-derived products, such as virgin coconut oil and coconut sugar, is necessary. This implementation can increase product competitiveness, especially for consumers concerned about organic products. Coconut derivatives that generally require organic certification include virgin coconut oil and coconut sugar. Under conventional conditions, integrating coconut plantations, copra factories, charcoal factories, and liquid smoke production can lower the impacts through the following: reducing transportation fuels, removing emissions to air from pyrolysis, reducing time, cost, and handling risks, lessening byproducts, and increasing value-added products. Coconut-based agroindustry can be a promising sector for integrated industrial development while implementing the zero waste concept as an important part of a sustainable industry. The environmental performance of copra and coconut shell charcoal can be declared as EPD or Type III ecolabel.

### **CONCLUSION**

Potential impact analysis showed that the activity that produced the most significant impact (hotspot) in coconut cultivation was at the fertilization stage. Hotspot copra production occurs during the processing stage, whereas hotspot charcoal production transpires during pyrolysis. Pyrolysis for charcoal production had the largest impact on the three activities. The normalization results show that the most significant impact on humans from coconut cultivation and copra processing activities is TEP because of the use of fertilizers and transportation

668

fuel. The largest influence of charcoal production was on the HTP because of emissions from pyrolysis. Improvement scenarios were formulated to reduce the environmental impact and improve sustainability. Scenario 1 converted the smoke due to pyrolysis into liquid smoke. Scenario 2 implemented organic coconut cultivation practices. Scenario 3 integrated coconut plantations with copra and charcoal processing plants and processed smoke into liquid smoke, and Scenario 4 combined all the scenarios. The results of the scenario implementation demonstrated the potential of developing an integrated coconut agroindustry that integrates coconut plantations, copra factories, charcoal factories, and liquid smoke in one location. The factors that affected the potential impact categories based on the scenario analysis were the type and amount of fertilizers and pesticides, transportation distance, amount of fuel, and treatment of emissions from pyrolysis. Scenario 3 can be implemented in the absence of organic farming because the cultivation of tall coconuts in Indonesia, especially in South Cianjur, West Java, does not require intensive care during its life cycle. Among all scenarios, Scenario 3 has the lowest 7 of 10 impact categories (ADP-FF, GWP100, ODP, FAP, POP, AP, and EP). The integration of coconut derivative production in one location significantly reduced the impact of fuel transportation and emissions. A further feasibility study should also consider the economic and technical aspects. The application of this scenario can help develop sustainable coconut agroindustry that produces environmentally friendly coconut derivative products and brand products using Type III ecolabel or EPD. This study can also be a reference for the next LCA of copra and shell charcoal derivatives, such as coconut cooking oil, virgin coconut oil from copra, activated carbon, bio-briquette, bio-pellet, and liquid smoke.

### **AUTHOR CONTRIBUTIONS**

T. Puspaningrum contributed to the data collection and observation, life cycle analysis, scenario analysis, and manuscript preparation and revision. N.S. Indrasti supervised the data collection and impact analysis, extended the discussion, and improvement recommendations. C. Indrawanto processed the coconut statistical data, sharpened the background, life cycle analysis deepened the discussion, and prepared the manuscript. M. Yani, the corresponding author, supervised the life cycle analysis, revised the discussion, and proofread the manuscript.

## ACKNOWLEDGEMENT

This research was funded by the Ministry of Research and Technology of the Republic of Indonesia through a PMDSU (Pendidikan Magister Menuju Doktor untuk Sarjana Unggul) Scholarship [Grant number: 2129/IT3. L1/PN/2021].

## **CONFLICT OF INTEREST**

The authors declare that there is no conflict of interests regarding the publication of this manuscript. In addition, the ethical issues, including plagiarism, informed consent, misconduct, data fabrication and/ or falsification, double publication and/or submission, and redundancy, have been completely observed by the authors.

## **OPEN ACCESS**

©2023 The author(s). This article is licensed under a Creative Commons Attribution 4.0 International License, which permits use, sharing, adaptation, distribution and reproduction in any medium or format, as long as you give appropriate credit to the original author(s) and the source, provide a link to the Creative Commons license, and indicate if changes were made. The images or other third-party material in this article are included in the article's Creative Commons license, unless indicated otherwise in a credit line to the material. If material is not included in the article's Creative Commons license and your intended use is not permitted by statutory regulation or exceeds the permitted use, you will need to obtain permission directly from the copyright holder. To view a copy of this license, visit http://creativecommons. org/licenses/by/4.0/.

## **PUBLISHER'S NOTE**

GJESM Publisher remains neutral with regard to jurisdictional claims in published maps and institutional afflictions.

### **ABBREVIATIONS**

%	Percent
1,4-DB	1,4 – dichlorobenzene
DGEC	Directorate General of Estate Crops (Direktorat Jenderal Perkebunan Republik Indonesia)

ADP	Abiotic depletion potential
ADP FF	Abiotic depletion potential (fossil fuels)
AP	Acidification potential
В	Boron
$C_2 H_4$	Ethylene
CFC-11	Trichlorofluoromethane
$CH_4$	Methane
CML-IA	Center of Environmental Science of Leiden University Impact Assessment
СО	Carbon monoxide
CO <sub>2</sub>	Carbon dioxide
EP	Eutrophication potential
EPD	Environmental product declaration
Eq.	Equation
eq.	Equivalent
FAP	Freshwater aquatic ecotoxicity potential
GJ	Gigajoule
GWP100	Global warming potential (100 years)
H <sub>2</sub> O	Hydrogen oxide
Н	Hydrogen
h	Hour
ha	Hectare
HC	Hydrocarbon
HFCs	Hydrofluorocarbons
HTP	Human toxicity potential
ICC	International coconut community
ID	Indonesia
IN	India
IPCC	Intergovernmental Panel on Climate
	Change
ISO	•
ISO KCI	Change International Organization for
	Change International Organization for Standardization
KCI	Change International Organization for Standardization Potassium chloride
KCl kg	Change International Organization for Standardization Potassium chloride Kilogram
KCl kg km	Change International Organization for Standardization Potassium chloride Kilogram Kilometer

LCIA	Life cycle impact assessment
MAP	Marine aquatic ecotoxicity potential
Mg	Magnesium
MJ	Megajoule
Ν	Nitrogen
NO2	Nitrogen dioxide
NOx	Nitrogen oxides
ODP	Ozone layer depletion potential
Ρ	Phosphorus
$P_{2}O_{5}$	Phosphorus pentoxide
Pcs	Pieces
PFCs	Perfluorocarbons
РН	Philippines
POP	Photochemical oxidation potential
PPRI	Palma Plantation Research Institute
<i>S1</i>	First Scenario
S2	Second Scenario
S3	Third Scenario
<i>S4</i>	Fourth Scenario
Sb	Stibium
SF6	Sulfur hexafluoride
S-LCA	Social life cycle assessment
SP-36	Superphosphate (36% of Phosphorus)
SO <sub>2</sub>	Sulfur dioxide
TEP	Terrestrial ecotoxicity potential
VOCs	Volatile organic compounds

#### REFERENCES

- Abdollahi, M.; Hosseini, A., (2014). Charcoal. Encyclopedia of Toxicol.: 3rd Ed., 1: 779–781 (3 pages).
- Acero, A.P.; Rodriguez, C; Ciroth, A., (2017). LCIA methods: Impact assessment methods in life cycle assessment and their impact categories. Version 1.5.6', Green Delta., 23: 1–22 (22 pages).

Alaphilippe, A.; Simon, S.; Brun, L.; Hayer, F.; Gaillard, G., (2013). Life cycle analysis reveals higher agroecological benefits of organic and low-input apple production. Agron. Sustainable Dev., 33(3): 581–592 (12 pages).

- Alouw, J.C.; Wulandari, S., (2020). Present status and outlook of coconut development in Indonesia. IOP Conference Series. Earth Environ. Sci., 418 (10 pages).
- Arena, N.; Lee, J; Clift, R., (2016). Life cycle assessment of activated carbon production from coconut shells. J. Clean. Prod., 125: 68–77 (9 pages).
- Audsley, E., Brander, M., Chatterton, J., Murphy-bokern, D., Webster, C. and Williams, A. (2009). How Low Can We Go?

An assessment of greenhouse gas emissions from the UK food system and the scope to reduce them by 2050. WWF-UK and Food Climate Research Network, 1–83 **(83 pages).** 

- Bessou, C.; Basset-Mens, C.; Tran, T.; Benoist, A., (2013). LCA applied to perennial cropping systems: a review focused on the farm stage. Int. J. Life Cycle Assess., 18: 340–361 (22 pages).
- Cahyono, W.E., (2011). Kajian tingkat pencemaran sulfur dioksida dari industri di beberapa daerah di Indonesia. Berita Dirgantara, 12(4): 132–137 (6 pages).
- Charan, D., (2020). A life cycle analysis of the potential avoided emissions from coconut oil-based B5 transportation fuel in Fiji, in: Singh, A. (Ed.) Translating the Paris Agreement into Action in the Pacific. Adv. Global Change Res., 68. Springer, Cham.
- Chen, J.; Li, C.; Ristovski, Z.; Milic, A.; Gu, Y.; Islam, M.S.; Wang, S.; Hao, J.; Zhang, H.; He, C.; Guo, H.; Fu, H.; Miljevic, B.; Morawska, L.; Thai, P.; Lam, Y.F.; Pereira, G.; Ding, A.; Huang, X.; Dumka, U.C., (2017). A review of biomass burning: Emissions and impacts on air quality, health and climate in China. Sci. Total Environ., 579(1): 1000-1034 (35 pages).
- Clark, C.M.; Bai, Y.; Bowman, W.D.; Cowles, J.M.; Fenn, M.E.; Gilliam, F.S.; Phoenix, G.K.; Siddique, I.; Stevens, C.J.; Sverdrup, H.U.; Throop, H.L., (2013). Nitrogen deposition and terrestrial biodiversity, Encyclopedia of Biodiversity. 5: 519–536 (18 pages).
- Darmawan, S.; Syafii, W.; Wistara, N.J.; Maddu, A.; Pari, G., (2015). X-ray diffraction observation of pyrolized-char, hydro-char and activated carbon made of Acacia Mangium Willd . Wood', Jurnal Penelitian Hasil Hutan. 33(2): 81–92 (12 pages).
- DGEC, (2022). Statistical of national leading estate crops commodity. Directorate General of Estate Crops, Ministry of Agriculture Republic of Indonesia.
- Diyarma, I.; Bantacut, T., (2019). Assessment of environmental impact of the gayo arabica coffee production by wet process using life cycle assessment. Acta Universitatis Cibiniensis. Series E: Food Technol., 23(1): 27–34 (8 pages).
- Dulsalam, D.; Sukadaryati, S.; Yuniawati, Y., (2018). Produktivitas, efisiensi, dan biaya penebangan silvikultur intensif pada satu perusahaan di Kalimantan Timur. Jurnal Penelitian Hasil Hutan, 36(1): 1–12 (12 pages).

Fagbemi, L.; Khezami, L.; Capart, R., (2001). Pyrolysis products from different biomasses: Application to the thermal cracking of tar. Appl. Energy. 69(4):293–306 (15 pages).

- Fang, Z.; Li, C.; He, Q.; Czech, H.; Groger, T.; Zeng, J.; Fang, H.; Xiao, S.; Pardo, M.; Hartner, E.; Meidan, D.; Wang, X.; Zimmermann, R.; Laskin, A.; Rudich, Y., (2021). Secondary organic aerosols produced from photochemical oxidation of secondarily evaporated biomass burning organic gases: Chemical composition, toxicity, optical properties, and climate effect. Environ. Int., 157: 1-11 (11 pages).
- FAO, (2021). Crops and livestock products Coconuts, in Shell -Indonesia, Food and Agriculture Organization. FAOSTAT.
- Faqih, S.; Hardiansyah, G.; Roslinda, E., (2018). Analysis of Mangium (Acacia mangium) harvesting cost at PT Bina Silva Nusa Batu Ampar, sub-district of Kubu Raya Regency. Jurnal Hutan Lestari, 6(4): 804–813 (10 pages).
- Farinha, C.B.; Selvestre, J.D.; Brito, J.; Veiga, M.R., (2019). Life cycle assessment of mortars with incorporation. Fibers, 7(59): 1–19 (19 pages).
- Guinee, J., (2002). Handbook on life cycle assessment operational

guide to the ISO standards. Kluwer Academic Publishers.

- Gunasekar, N.; Mohan, C.G.; Prakash, R.; Kumar, L.S., (2020). Utilization of coconut shell pyrolysis oil diesel blends in a direct injection diesel engine. Materials Today: Proceedings. 45(2): 1-5 (5 pages).
- Gunawan; Bantacut, T.; Romli, M.; Noor, E., (2018). Life cycle assessment of cane-sugar in Indonesian sugar mill: energy use and GHG emissions. IOP Conference Series. Mater. Sci. Eng., 536 (8 pages).
- Heijungs, R.; de Koning, A.; Ligthart, T.; Korenromp, R., (2004). Improvement of LCA characterization factors and LCA practice for metals. International Council on Mining and Metals. Apeldoorn.
- ICC, (2022). International coconut community. ICCSTAT.
- IFA, (2021). Statistical Information of fertilizers, IFASTAT. International Fertilizer Association.
- IPCC, (2006). IPCC Guidelines for national greenhouse gas inventories. Intergovernmental Panel on Climate Change, Volume 2: Energy.
- ISO, (2006). ISO 14044: 2006 Environmental management life cycle assessment — requirements and guidelines. International Organization of Standardization.
- Kaseke, H., (2016). Effect of sulfite solution in raw of white copra production. Jurnal Penelitian Teknologi Industri, 8(2): 151–158 (8 pages).
- Maliangkay, R.B.; Matana, Y.R., (2018). The organic coconut cultivation technique. Bulletin of Palmae, 1(31): 37–45 (9 pages).
- Mawardi, S.; Goniwala, S.; Miftahorrachman, (2016). Path coefficient analysis of fruit component of Pindolili coconut. Bulletin of Palmae, 17(2): 147-154 (8 pages).
- Merchan, A.; Combelles, A., (2012). Comparison of life cycle impact assessment methods in a case of crop in Northern France', 4th international conference on life cycle approaches, (1): 3–6 (4 pages).
- Mila, G.; Primasari, B.; Aziz, R., (2020). Application of life cycle assessment (LCA) on green tea product (case study in the X company). IOP Conference Series. Mater. Sci. Eng., 1041 (10 pages).
- Murti, U.Y.; Iqbal; Daniel, (2016). Uji kinerja dan analisis biaya traktor roda 4 model AT 6504 dengan bajak piring (disk plow) pada pengolahan tanah. Jurnal AgriTechno, 9(1): 892–897 (7 pages).
- Najamuddin; Fuad, A.; Zaliavana., (2020). Produksi kopra putih dalam pandangan ekonomi Islam: Studi Kasus Pada Lembaga Pelatihan Keterampilan 8 Yan Ekhsan Kecamatan Tembilahan Kota. Jurnal Syariah, 8(2): 1-36 (36 pages).
- Parameswari, P.P.; Yani, M.; Ismayana, A., (2019). penilaian daur hidup (life cycle assesment) produk kina di PT Sinkona Indonesia Lestari. Jurnal Ilmu Lingkungan, 17(2): 351-358 (8 pages).
- Pathiraja, P.; Griffith, G.; Farquharson, R.; Faggian, R., (2015). The Sri Lankan coconut Industry: current status and future prospects in a changing climate. Australasian Agribusiness Perspectives, (January): 1–23 (23 pages).
- PPRI, (2015). Petunjuk teknis budi daya tanaman kelapa dalam. Manado: Balai Penelitian Tanaman Palma; Palma Plantation Research Institute.
- Pramulya, R.; Bantacut, T.; Noor, E.; Yani, M.; Romli, M., (2022). Life cycle assessment of Gayo arabica coffee green bean at Aceh Province. Habitat. 33(3): 308-319 (12 pages).

- Reyes, J.; Gutierrez, M.C.; Toledo, M.; Vera, L.; Sanchez, L.; Siles, J.A.; Martin, M.A., (2020). Environmental performance of an industrial biofilter: Relationship between photochemical oxidation and odorous impacts. Environ. Res., 183: 1-12 (12 pages).
- Riyanto, V.; Soesanto, S.B.; and Sihombing, S.O., (2018). Peranan ekolabel dalam niat pembelian: suatu studi empiris pada merek The Body Shop. Jurnal Ilmiah Manajemen, 8(3): 504-522 (19 pages).
- Sari, R.M.; Gea, S.; Wirjosentono, B.; Hendrana, S.; Torres, F.G., (2021). The effectiveness of coconut coir as tar adsorbent in liquid smoke integrated into the pyrolysis reactor. Case Sudies: Thermal Eng., 25: 1-6 (6 pages).
- Setiawan, A.A.R.; Sulaswatty, A.; Haq, M.S.; Utomo, T.H.A.; Randy, A.; Arutanti, O.; Agustian, E.; Wiloso, E.I.; Haryono, A., (2019). A study on ecolabeling and Life Cycle Assessment for food products in Indonesia: Potential application to improve the competitiveness of the tea industry. IOP Conference Series. Earth Environ. Sci., 277 (11 pages).
- Singh, V.; Dincer, I.; Rosen, M.A., (2018). Life cycle assessment of ammonia production methods, in: Dincer, I.; Colpan, C.O.; Kizilkan, O. (Eds.), Exergetic, Energetic and Environmental dimensions. Elsevier.
- Siregar, K.; Tambunan, A.H.; Irwanto, A.K.; Wirawan, S.S.; Araki, T., (2015). A comparison of life cycle assessment on oil palm (Elaeis guineensis Jacq.) and physic nut (Jatropha curcas Linn.) as feedstock for biodiesel production in Indonesia. Energy Procedia, 65: 170–179 (10 pages).
- Supraptiningsih, L.K., (2020). Pengolahan limbah asap hasil pembakaran arang batok kelapa menjadi liquid smoke untuk bahan pengawet alami ikan asap di kota Probolinggo. Empowering: Jurnal Pengabdian Masyarakat, 4: 24–33 (10 pages).
- Suprihatin; Nugroho, A.W.; Suparno, O.; Sarono., (2015). Life cycle assessment of integrated palm oil industry with scenarios of liquid and solid wastes utilization and integration with cattle farm. In Proceedings The 5th Environmental Technology and Management Conference "Green Technology towards Sustainable Environment". Bandung, Indonesia 23-24 November.
- Tagliaferri, C.; Lettieri, P., (2019) Methane from waste: Thermal and biological technologies compared under a life cycle assessment perspective, in: Massimiliano, M.; Foscolo, P.U. (Eds.), Substitute natural gas from waste: Technical assessment and industrial applications of biochemical and thermochemical processes. Elsevier Inc.
- Wagner, M.; Lewandowski, I., (2017). Relevance of environmental impact categories for perennial biomass production. GCB Bioenergy, 9(1): 215–228 (14 pages).
- Wang, T.; Zhao, G.; Tan, T.; Yu, Y.; Tang, R.; Dong, H.; Chen, S.; Li, X.; Lu, K.; Zeng, L.; Gao, Y.; Wang, H.; Lou, S.; Liu, D.; Hu, M.; Zhao, C.; Guo, S., (2021). Effects of biomass burning and photochemical oxidation on the black carbon mixing state and light absorption in summer season. Atmos. Environ., 248: 1-9 (9 pages).
- Wiloso, E.I.; Sinke, P.; Muryanto; Setiawan, A.A.; Sari, A.A.; Waluyo,
  J.; Putri, A.M.H.; Guinee, J., (2019). Hotspot identification in the Indonesian tempeh supply chain using life cycle assessment. Int.
  J. Life Cycle Assess., 24: 1948-1961 (14 pages).
- Wulan, D.R.; Itta, D.; Rezekiah, A., (2020). Effective time analysis of the Acacia (Acacia mangium) Lofts in the Areal IUPHHK-HT PT

. Inhutani II Pulau Laut Kalimantan Selatan. J. Sylva Scienteae, 03(1): 104–111 (8 pages).

- Yavari, S.; Asadpour, R.; Kamyab, H.; Yavari, S.; Kutty, S.R.M.; Baloo, L.; Manan, T.S.B.A.; Chelliapan, S.; Sidik, A.B.C., (2021). Eiciency of carbon sorbents in mitigating polar herbicides leaching from tropical soil. Clean Technol. Environ. Policy. 24: 251-260 (10 pages).
- Yavari, S.; Kamyab, H.; Manan, T.S.B.A.; Chelliapan, S.; Asadpour, R.; Yavari, S.; Sapari, N.B.; Baloo, L.; Sidik, A.B.C.; Kirpichnikova,

I., (2022). Bio-efficacy of imidazolinones in weed control in a tropical paddy soil amended with optimized agrowaste-derived biochars. Chemosphere. 303: 1-8 (8 pages).

- Yuliansyah, A., (2019). Emisi gas rumah kaca pada produksi asap cair tempurung kelapa dengan pendekatan life cycle assessment. Bachelor Thesis, IPB University.
- Yusuf, M.A.; Romli, M.; Suprihatin; Wiloso, E.I., (2019). Carbon footprint of semi-mechanical sago starch production. J. Ecol. Eng., 20(11): 159–166 (8 pages).

#### AUTHOR (S) BIOSKETCHES Puspaningrum, T., M.Eng., Ph.D. Candidate, Agroindustrial Engineering Study Program of Graduate School, IPB University, PO Box 220, Bogor, West Java, Indonesia. Email: tyarapuspaningrum@apps.ipb.ac.id ORCID: 0000-0002-8111-0169 Web of Science ResearcherID: HHN-4412-2022 Scopus Author ID: 57217730054 Homepage: https://pasca.ipb.ac.id/ Indrasti, N.S., Ph.D., Professor, Department of Agroindustrial Technology, Faculty of Agricultural Engineering and Technology, IPB University, PO Box 220, Bogor, West Java, Indonesia. Email: nastitis@apps.ipb.ac.id ORCID: 0000-0002-2898-4035 . Web of Science ResearcherID: ACO-9379-2022 Scopus Author ID: 22234206800 Homepage: https://tin.ipb.ac.id/prof-dr-ir-nastiti-siswi-indrasti/ Indrawanto, C., Ph.D., Research Center for Cooperatives, Corporations and People's Economy, National Research and Innovation Agencv. Indonesia. Email: chan008@brin.go.id ORCID: 0000-0002-4220-4031 Web of Science ResearcherID: HHN-5877-2022 Scopus Author ID: 57220784980 Homepage: https://brin.go.id/page/civitas Yani, M., Ph.D., Professor, Department of Agroindustrial Technology, Faculty of Agricultural Engineering and Technology, IPB University, PO Box 220, Bogor, West Java, Indonesia. Email: moh.yani@apps.ipb.ac.id ORCID: 0000-0003-2231-8143 Web of Science ResearcherID: GNH-5743-2022 . Scopus Author ID: 6603321602 Homepage: https://tin.ipb.ac.id/dr-ir-mohamad-yani-m-eng-ipm/

### HOW TO CITE THIS ARTICLE

Puspaningrum, T.; Indrasti, N.S.; Indrawanto, C.; Yani, M., (2023). Life c ycle assessment o f coconut plantation, copra, and charcoal production. Global J. Environ. Sci. Manage., 9(4): 653-672.

DOI: 10.22034/gjesm.2023.04.01

URL: https://www.gjesm.net/article\_701603.html

